

Fleet Model



Dry Weight: 1050 Lbs. Roof/Wall Framing: Aluminum

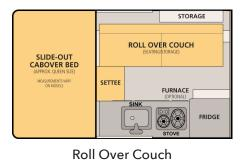
Adult Sleeping: 3-4 Floor Length: 80"

Height Down (including vent): 54" (Most Trucks) Exterior Material: Aluminum

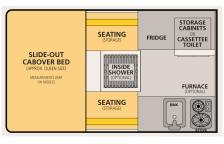
Extended Interior Height: 6'4" Body Width: 75"

Roof Length: 128" Fresh Water Capacity: 20 Gallons

Cabover Bed: 76" L x 72" W

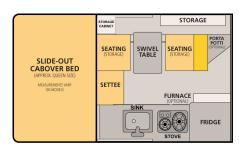


Cabover Bed: 76" L x 72" W



Front Dinette

Cabover Bed: 76" L x 72" W



Side Dinette

Four Wheel Campers

www.fourwheelcampers.com



Fleet Model Features & Options



Please see price sheet for all available options

Standard Features

Queen Sized Extended Cabover Bed w/ Mattress	Roll Over Couch Seating w/ Portable Table
Formica Counter Tops	2-way Refrigerator/Freezer - 65 Liters
20 Gallon Fresh Water Tank	Flush Mount Kitchen Sink w/ Electric Water Pump
Flush Mount 2 Burner Propane Stove	2x 10 lb. Propane Tanks
Powered Roof Vent Fan Over Kitchen	LED Interior Lights & Porch Light
Large Radius Sliding Passenger Side Window Safety Exit	Privacy Curtains
Lithium Battery (135ah)	Modern 12v Power System w/ Truck Charging
120v Electrical Shore Power System w/ 30 amp Converter	12v USB Outlets and Accessory Plug
Pre-wired for Solar	All Aluminum "Flex-Frame"
Pre-wired for Solar Aluminum Exterior Sides and One Piece Roof	All Aluminum "Flex-Frame" Insulated Side Walls & Roof



Mid Size Camper Models

		Swift	Fleet	
Options	Truck Bed Size: Base Price:	5ft \$26,625	6ft \$26,625	Price
Floor Plan	Be sure to check out Mo	odel Sheets for a	list of Standard	options!
Side Dinette w/ Swivel Table		n/a	0	\$1,125
Front Dinette w/ Swivel Table		n/a	0	\$2,250
Interior Color Options				
Silver Spur Interior		0	0	\$850
Bamboo Counter Upgrade		0	0	\$295
Coin Flooring - Black or Grey		0	0	\$0
Fabric Upgrade		0	0	\$425
Power				
Batteries - Dual Lithium Batteries (2	70 Ah)	Ο	Ο	\$1,295
*Redarc Manager 30 Systems Only	Available in FD Floor Plans			
Batteries - Dual Lithium Batteries w	/ Redarc Manager 30 & Rogue	Ο	Ο	\$5,995
Solar Panel -130 Watt Portable Panel	el	0	0	\$595
Solar Panel - 160W Roof Mounted I	Panel (2x 80 Panels) *2 fans only	0	n/a	\$1,095
Solar Panel - 250W Roof Mounted I	Panel (2x 125 Panels)	0	0	\$1,695
Solar Panel - 500W Roof Mounted I	Panel (4x 125 Panels)	0	0	\$3,295
Solar Panel - 250W Roof Mounted I	Panel for Manager 30 (2x 125 Panels)	0	0	\$1,495
Solar Panel - 500W Roof Mounted I	Panel for Manager 30 (4x 125 Panels)	0	0	\$3,095
Appliances				
Roof Lift - Internal Roof Lift Actuato	r	0	0	\$825
Refrigerator/Freezer - 2-Way 85 Lite	er *Fleet Front Dinette Only	n/a	0	\$525
Furnace - Truma Furnace		0	0	\$1,100
Truma Water Heater w/ Outside Sh	ower	0	0	\$1,225
Truma Water Heater w/ Outside & I	nside Shower *Front Dinette Only	n/a	0	\$2,045
Truma Water Heater w/ Outside Sh	ower, Toilet *Front Dinette Only	n/a	0	\$2,725
Truma Water Heater w/ Outside & I Only	nside Shower, Toilet *Front Dinette	n/a	0	\$4,100
Built In Cassette Toilet * Front Dinet	te Only	n/a	0	\$1,500
Fan - Additional Powered Roof Fan		0	Ο	\$395
Air Conditioning - Roof Mounted A	C Unit 12v	0	0	\$4,995
*Must have Dual Lithium Batteries				



Mid Size Camper Models

		Swift	Fleet	
Options	Truck Bed Size: Base Price:	5ft \$26,625	6ft \$26,625	Price
Internal Options	Be sure to check o	out Model Sheets for	a list of Standa	rd options!
Thermal - Quilted Thermal F	Pack Upper Only	Ο	Ο	\$975
Thermal - Quilted Thermal F	Pack W/ Lower Window Coverings	0	0	\$1,275
Kits - Carpet Kit		Ο	0	\$275
Portable Toilet - CleanWaste	Toilet w/ Waste Bags	0	0	\$135
Portable Toilet - Porta Potti		0	0	\$160
External Options				
Jacks - Mechanical Camper	Jacks (4)	Ο	Ο	\$950
Jacks - Camper Jack Extensi	on Plates (2)	0	0	\$75
Roof Rack - Yakima "Tracks C	Only" Installed on Roof	0	Ο	\$525
Roof Rack - Yakima JetStream	m Roof Rack - Complete System	0	0	\$1,450
Roof Rack - Yakima Ski & Kay	yak Mounts Available	Ο	Ο	
Awning - 8' Side Awning w/	Light	0	0	\$1,875
Awning - Bat 270 Degree Av	vning w/ Light	Ο	Ο	\$2,695
Lights - Rear Flood Lights - L	ED	0	0	\$350
Lights - Exterior LED Lighting	g	Ο	Ο	\$350
Wall Steps - Rear Wall Steps		0	0	\$350
Entry Steps - Plastic Portable	Steps	Ο	Ο	\$60
Entry Steps - Lightweight Alu	uminum Hitch Receiver Step	0	0	\$275
Kits - External Propane Port -	Low Pressure	Ο	0	\$225
Kits - Axe & Shovel Expedition	on Kit	0	0	\$500
Kits - Shower Enclosure		Ο	0	\$450
Kits - Ready To Go Anywhere	e Package	0	0	\$295
Board Rack - Single Surf Boa	rd Rack	0	0	\$550
Installation				
Camera - Simple		О	Ο	\$525
Camera - Complex		0	0	\$750
Install - Standard Installation	w/ Wiring	Required	Required	\$795
Install - Composite Truck Bed	d Installation w/Wiring	0	0	\$995
Install - External Tie Down w	/ Wiring (Typically for Swifts)	0	Ο	\$1,895