



About Us

Norweld Australia has been designing and building aluminium flatbed trays and canopies for the most part of the 50 years we have been in business. Years of testing and refinement have seen us design and build what we feel is the best tray and canopy package range on the market.

With extensive experience working with the most popular 4x4 models, we can offer packages that best suit the capabilities of your car. Our design philosophy is to offer great looking, functional and robust tray and canopy packages for the most common 4x4 vehicles on the market

We have a number of great tray and canopy packages available to suit all budgets. When selecting our packages, you have the ability to choose a build with spec levels and options that suit your intended use.

Our products can be transferred onto your next vehicle, if it is a similar style and size, with minimal change-over parts and cost. This allows you to set up your build for long term enjoyment and use - either for work or play. If you require a one of our deluxe trays, wind-off or full-time canopy, we have a package to suit your needs, whether it is for a weekend away with the family or that long-planned trip.


For more information contact our sales team at

Four Wheel Campers

1400 Churchill Downs, Suite A, Woodland, CA 95776 +1 530-666-1442 sales@fourwh.com fourwheelcampers.com

Photo Credit: @weretherussos





Lite flatbed trays

FULL SIZE - F-150, F-250, RAM1500, RAM2500, RAM3500, SILVERADO, MID SIZE - COLORADO, RANGER

- Transferable between vehicle models
- 5/32" high tensile plate floor on all trays
- 13/64" checker plate side rails

SILVERADO, TUNDRA, DENALI



Weekender flatbed trays


FULL SIZE - F-150, F-250, RAM1500, RAM2500, RAM3500, SILVERADO, TUNDRA, DENALI MID SIZE - COLORADO, RANGER



Extras for flatbed trays

FULL SIZE - F-150, F-250, RAM1500, RAM2500, RAM3500, SILVERADO, TUNDRA, DENALI MID SIZE - COLORADO, RANGER





Step 1: Choose your Base

Option 1 - full Time

Full Time Canopy Base

- Transferable between vehicle models
- 5mm checker plate side rails
- 76mm x 38mm x 6mm high tensile aluminium chassis runners
- Heavy duty framework ready for canopy
- Maxi Lamp LED tail lights
- Router cut 8mm plate mounts
- Flared and Individual mudguards bolt on with adjustable mounting
- 2 under tray toolboxes (standard on all models)
- 1200mm x 150mm rear drawer intergrated into tray
- 16 gallon poly water tank
- No sideboards and headboard for reduced weight and cost saving

Option 2 - Lift Off Deluxe Tray

- Mill finish
- Transferable between vehicle models
- 4mm high tensile plate floor on all travs
- 5mm checker plate side rails
- Extruded sideboards with built in stiffeners on all trays
- 76mm x 38mm x 6mm high tensile aluminium chassis runners
- 76mm x 5mm mandrel bent tube headboard
- Spare wheel holders intergrated into the headboard
- Heavy duty stainless steel hinges and catches
- Maxi Lamp LED tail lights
- Router cut 8mm plate mounts
- Individual or flared mudguards bolt on with adjustable mounting
- 2 under tray toolboxes
- 1200mm x 150mm rear drawer intergrated into tray
- 16 gallon poly water tank
- 35 inch upgrade available
- Portal upgrade available



Optional Back Rack Accessory Pictured

Option 3 - Lift Off Deluxe Plus Tray

- Transferable between vehicle models
- Painted sideboards/tailgate and toolbox lids with stainless steel capping
- 4mm high tensile plate floor on all trays
- 5mm checker plate side rails
- Extruded sideboards with built in stiffeners on all trays
- 76mm x 38mm x 6mm high tensile aluminium chassis runners
- 76mm x 5mm mandrel bent tube headboard
- Spare wheel holders intergrated into the headboard
- Heavy duty stainless steel hinges and catches
- Maxi Lamp LED tail lights
- Router cut 8mm plate mounts
- Individual or flared mudguards bolt on with adjustable mounting
- 2 under tray toolboxes
- 1200mm x 150mm rear drawer intergrated into tray
- 16 gallon poly water tank



Optional Back Rack Accessory Pictured

Step 2: Choose your Canopy Type

Option 1 - Basic Series Head to Page 9

Our entry level packages designed to give you the largest open storage space of any of our packages.

Packages include:

- Basic
- Basic 3 Door Mid Size only



Option 2 - Deluxe Series

Head to Page 10

The Deluxe Series are built for function with internal drawer options and both drop down and upright fridge options, these are perfect for the trips away Packages include:

- Deluxe Lite
- Deluxe Lite U
- Deluxe
- Deluxe U - Deluxe Dog Pod
- Deluxe Dog Pod U



Option 3 - Compact Series Head to Page 11

The pinacle of the Norweld deisgn the compact series are our most popular packages. Designed to keep the weight to the front while providing support for 2 spare wheels, these are for the series tourer.

- Packages include: - Compact Basic
- Compact Deluxe Lite
- Compact Deluxe Lite U
- Compact Deluxe
- Compact Deluxe U
- Compact Dog Pod Deluxe
- Compact Dog Pod Deluxe U



Basic Series

Option 1 - Basic Canopy

- 2 Doors empty internal layout
- 4 x internal tie down points
- Optional Wiring packages available
- 2 x Spare Wheel holders on Rear with Optional Jerry Can Holder
- Dual Stage Ladder
- Roof Rack- Multi Rack default option mounted on Norweld Unistrut
- Internal Box Section Framework using Norweld Exclusive Extrusions
- Norweld Unistrut for optional shelving and accessory installation
- Water & Dust Proof
- Norweld's own Dual Locking Roller Compression Locks



Option 2 - Basic 3 Door Mid Size Only - 3 Doors - empty internal layout

- 4 x internal tie down points
- Roof Rack-Tradie Rack default option mounted on Norweld Unistrut







- Optional Wiring packages available
- Internal Box Section Framework using Norweld Exclusive Extrusions
- Norweld Unistrut for optional shelving and accessory installation
- Water & Dust Proof
- Norweld's own Dual Locking Roller Compression Locks
- (Ladder not included on this model)



Deluxe Series

Option 1 - Deluxe Lite

Delaxe Lite-U ninilable with apright fridge

- Clearview ES220 Fridge Drop Slide on passenger side
- Slide out Drawer/Table Combo on passenger side with hidden battery location
- 1 x Overhead Shelf included as standard
- Internal tie down points
- Optional Wiring packages available
- 2 x Spare Wheel holders on Rear with Optional Jerry Can Holder
- Dual Stage Ladder
- Roof Rack- Multi Rack default option mounted on Norweld Unistrut
- Internal Box Section Framework using Norweld Exclusive Extrusions
- Norweld Unistrut for optional shelving and accessory installation
- Water & Dust Proof
- Norweld's own Dual Locking Roller Compression Locks



Option 2 - Deluxe

Doluxe-U available with apright fridge

- Clearview ES220 Fridge Drop Slide on passenger side
- Slide out Drawer/Table Combo on passenger side with hidden battery location
- Lockable Full Length Drawer , Front to Rear, Drivers Side.
- 1 x Overhead Shelf included as standard
- Internal tie down points
- Optional Wiring packages available
- 2 x Spare Wheel holders on Rear with
- Optional Jerry Can Holder
- Dual Stage Ladder
- Roof Rack- Multi Rack default option mounted on Norweld Unistrut
- Internal Box Section Framework using Norweld Exclusive Extrusions
- Norweld Unistrut for optional shelving and accessory installation
- Water & Dust Proof
- Norweld's own Dual Locking Roller Compression Locks

Option 3 - Deluxe Dog Pod

Doluxe Dog Pod - U available with apright fridge

- 2 door canopy
- Drop down ES220 fridge slide and table/drawer combo (passenger side)
- Vented dog pod/wet area (driver's side)
- Internal tie down points
- Optional Wiring packages available
- 2 x Spare Wheel holders on Rear with
- Optional Jerry Can Holder
- Dual stage ladder
- Roof Rack- Multi Rack default option mounted on Norweld Unistrut
- Internal Box Section Framework using Norweld Exclusive Extrusions
- Norweld Unistrut for optional shelving and accessory installation
- Water & Dust Proof
- Norweld's own Dual Locking Roller Compression Locks





Compact Series Mid Size Only

Option 1 - Compact Basic

- Internal tie down points
- Optional Wiring packages available
- 2 x Spare Wheel holders on Rear with Optional Jerry Can Holder
- Dual Stage Ladder
- Roof Rack- Multi Rack default option mounted on Norweld Unistrut
- Internal Box Section Framework using Norweld Exclusive Extrusions
- Norweld Unistrut for optional shelving and accessory installation
- Norweld's own Dual Locking Roller Compression Locks





Option 2 - Compact Deluxelite

Compact Deluxe Lite-U available with apright fridge

- Clearview ES220 Fridge Slide/Drop Mount on Pass side
- Slide out Drawer/Table Combo on Pass side
- CNC Router Cut Partition around Fridge Compartment
- 1 x Overhead Shelf included as standard
- Internal tie down points
- Optional Wiring packages available
- 2 x Spare Wheel holders on Rear with Optional Jerry Can Holder
- Dual Stage Ladder
- Roof Rack- Multi Rack default option mounted on Norweld Unistrut
- Internal Box Section Framework using Norweld Exclusive Extrusions
- Norweld Unistrut for optional shelving and accessory installation
- Water & Dust Proof
- Norweld's own Dual Locking Roller Compression Locks





Compact Series

Option 3 - Compact Deluxe

Compact Deluxe-U available with apright fridge

- 2 Doors
- Clearview ES220 Fridge Slide/Drop Mount on Pass side
- Slide out Drawer/Table Combo on Pass side
- Lockable Full Length Drawer , Front to Rear, Drivers Side.
- CNC Router Cut Partition around Fridge Compartment
- 1 x Overhead Shelf included as standard
- Internal tie down points
- Optional Wiring packages available
- 2 x Spare Wheel holders on Rear with Optional Jerry Can Holder
- Dual Stage Ladder
- Roof Rack- Multi Rack default option mounted on Norweld Unistrut
- Internal Box Section Framework using Norweld Exclusive Extrusions
- Norweld Unistrut for optional shelving and accessory installation.
- Water & Dust Proof
- Norweld's own Dual Locking Roller Compression Locks



Option 2 - Compact Dog Pod Deluxe

Compact Deluxe Dog Pod-U ninilable with apright fridge

- Driver side Vented Dog Pod/Wet or Utility Area
- Clearview ES220 Fridge Slide/Drop Mount on Pass side
- Slide out Drawer/Table Combo on Pass side
- 1 x Overhead Shelf included as standard
- Sealed partition between Drivers and Passengers sides
- Internal tie down points
- Optional Wiring packages available
- 2 x Spare Wheel holders on Rear with Optional Jerry Can Holder
- Dual Stage Ladder
- Roof Rack- Multi Rack default option mounted on Norweld Unistrut
- Internal Box Section Framework using Norweld Exclusive Extrusions
- Norweld Unistrut for optional shelving and accessory installation
- Water & Dust Proof
- Norweld's own Dual Locking Roller Compression Locks





Wiring Packages

Ultimate Wiring



- Redarc Manager 30 BMS with AC/DC Charging
- XAntrax 1800w Pure Sine Wave Inverter
- Lithium Ready- BYO lithium Battery
- Korr Lighting Tri Colour Dimmable Door Lights
- Aluminium Multi Fit Battery Tray
- 2 x USBSockets
- 2 x 12v Sockets
- 1x Engel Socket
- 1 x Anderson Plug Outlets on Internal Front Canopy Wall-
- External Anderson Plug Outlet and Solar Panel Input (Panel must be unregulated
- Connected to vehicle cranking battery for charging off alternator
- Weight from 36 kgs



Tray & Canopy Accessories

- Wind off jacks (extended)



Ladder rack



- Flip up ladder rack ends



- Clip on table



- Clip on step



- Clip on kitchen



- Travel buddy holder



- Dog Pod Canopy movable partition



- Straight awning brackets



- Bolt on jerry can holder



- Roof top tent mounts

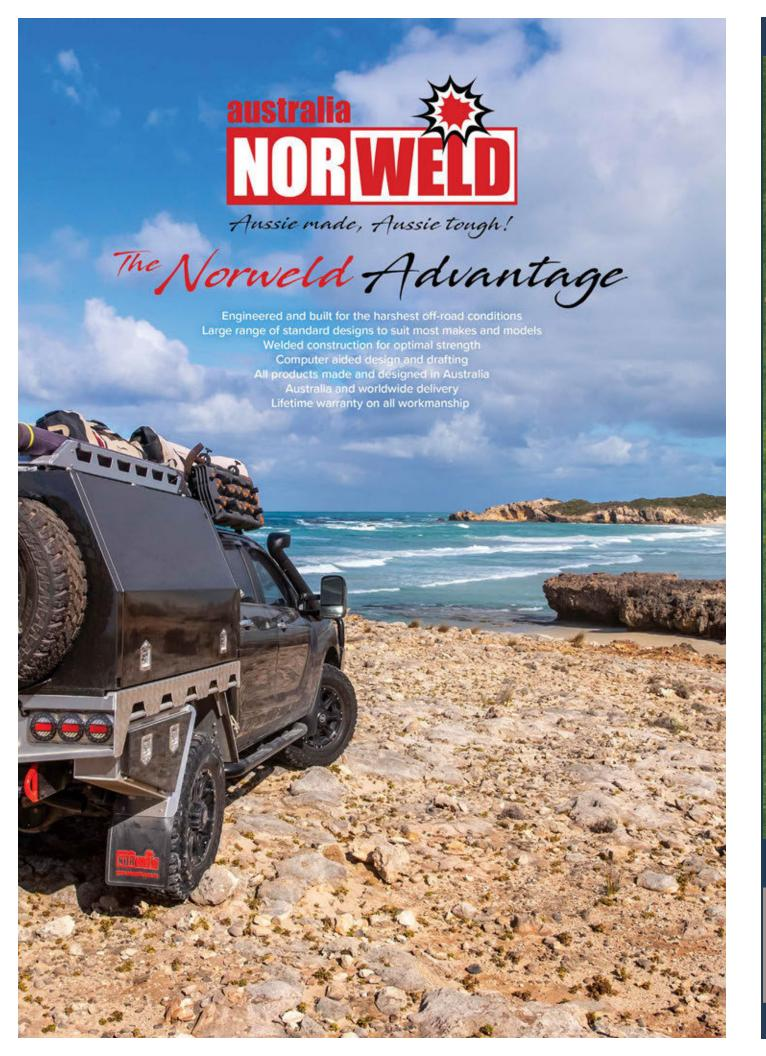


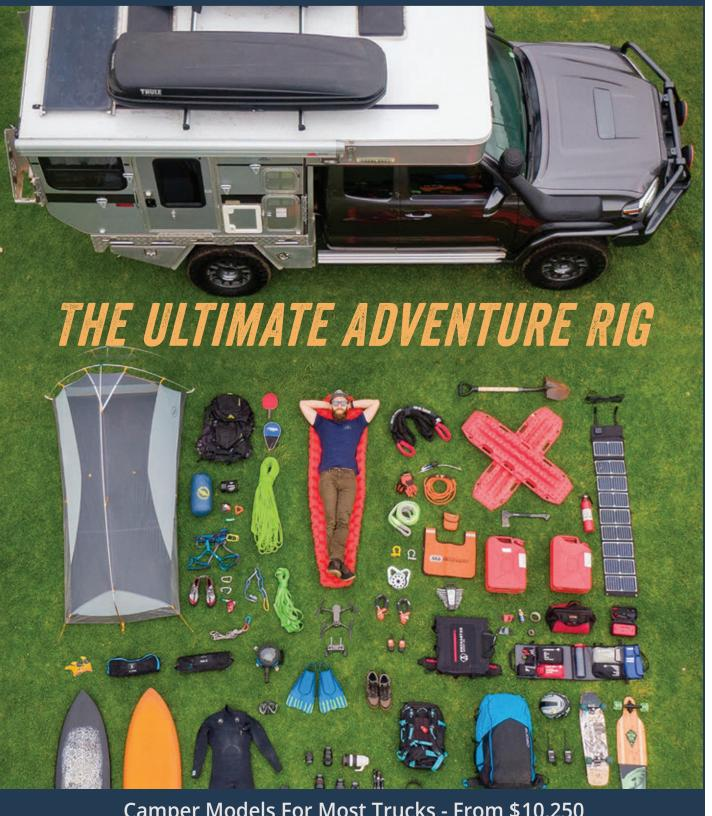
- Almac boat loader mounts



AVAILABLE ONLY FOR

VEHICLES WITH A NORWELD TRAY OR CANOPY (NOT SOLD SEPERATELY FOR THIRD PARTY TRAYS OR CANOPIES)





Camper Models For Most Trucks - From \$10,250



World's Leading Pop-Up Campers Since 1972 www.fourwheelcampers.com



